

COVID-19













STAY 6 FEET APART

AVOID CROWDS

V-safe After Vaccination Health Checker

Updated Jan. 5, 2021





Get vaccinated. Get your smartphone. Get started with v-safe.

Use your smartphone to tell CDC about any side effects after getting the COVID-19 vaccine. You'll also get reminders if you need a second vaccine dose.

V-safe is a smartphone-based tool that uses text messaging and web surveys to provide personalized health check-ins after you receive a COVID-19 vaccination. Through **v-safe**, you can quickly tell CDC if you have any side effects after getting the COVID-19 vaccine. Depending on your answers, someone from CDC may call to check on you and get more information. And **v-safe** will remind you to get your second COVID-19 vaccine dose if you need one.

Other v-safe Resources

Troubleshooting

Frequently Asked Questions about v-safe

Your participation in CDC's v-safe makes a difference — it helps keep COVID-19 vaccines safe.

When you get a COVID-19 vaccine, your healthcare provider will give you a **v-safe** information sheet. This sheet provides instructions on how to register and use **v-safe**.



How to register and use v-safe

You will need your smartphone and information about the COVID-19 vaccine you received. This information can be found on the vaccination record card you received during your vaccination; if you cannot find your card, please contact your healthcare provider.



Register

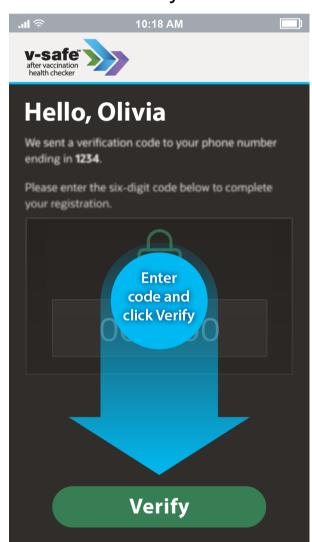
1. Go to the **v-safe** website using the link provided on the **v-safe** information sheet your healthcare provider gave you when you were vaccinated. Read the onscreen instructions and click **Get Started**.



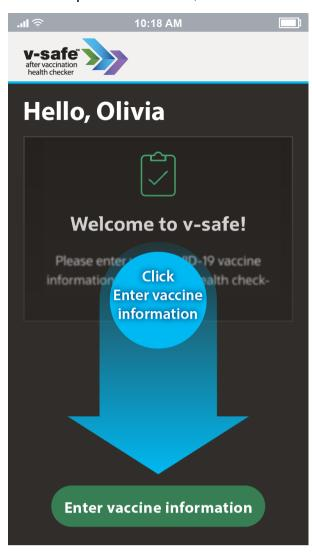
2. Enter your name, mobile number, and other requested information. Click **Register**.



3. You will receive a text message with a verification code on your smartphone. Enter the code in **v-safe** and click **Verify**.



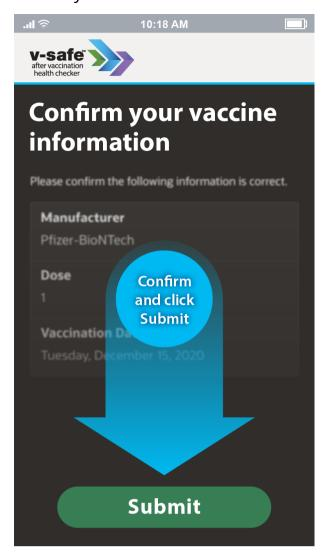
4. At the top of the screen, click **Enter vaccine information.**



5. Select which COVID-19 vaccine you received (you can find this on your vaccination record card; if you cannot find your card, please contact your healthcare provider). Enter the date you were vaccinated. Click **Next**.

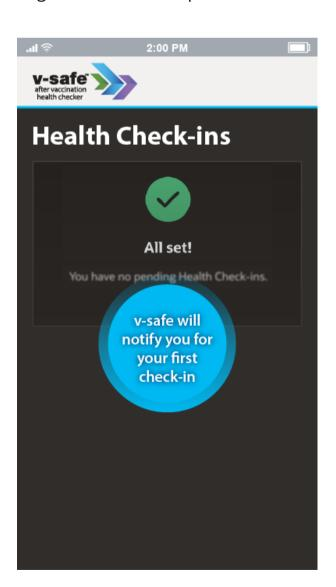


6. Review your vaccine information. If the information is correct, click **Submit**. If it's not correct, click **Go Back** to correct it.

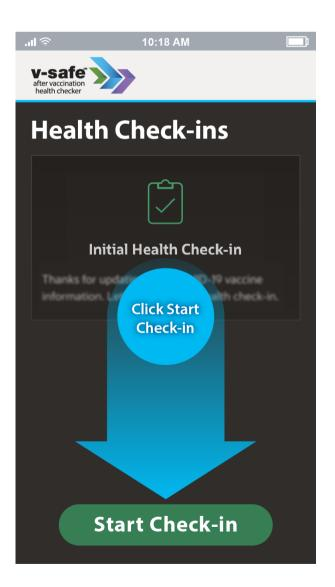


7. Congrats! You're all set! If you complete your registration before 2 p.m. local time, **v-safe** will start your initial health check-in around 2 p.m. that day. If you register after 2 p.m., **v-safe** will start your initial health check-in immediately after you register — just follow the instructions.

Registration **before** 2 p.m. local time:



Registration after 2 p.m. local time:



What happens next?

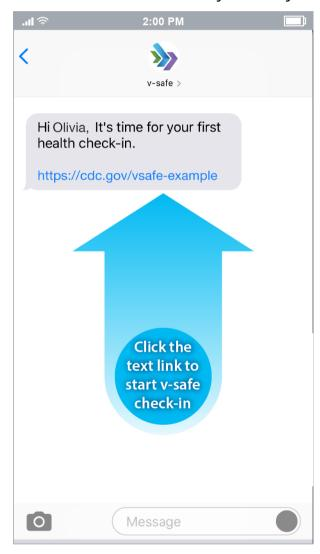
You will receive a mid-afternoon reminder text message from **v-safe** for the next check-in lust click the link in the text message to start your check-in



Complete a v-safe health check-in

check in jast chek the inik in the text message to start your check in.

1. When you receive a **v-safe** check-in text message on your smartphone, click the link when you're ready. Remember: Links to **v-safe** daily surveys expire at 11:59 PM local time on the day you received the link. Links to weekly surveys expire at 11:59 PM local time on day 6 after you received the link.



2. Follow the instructions to complete your check-in.





Need help with v-safe?

Call 800-CDC-INFO (800-232-4636) TTY 888-232-6348 Open 24 hours, 7 days a week

More Information

Ensuring the Safety of COVID-19 Vaccines

Information about COVID-19 Vaccines

Frequently Asked Questions about COVID-19 Vaccination

Last Updated Jan. 5, 2021